

Vacuums			4
PPR 240 Henry	8	LATITUDE 240 / 290	16
PPR 380 / PPR 390	9	WV 370	18
PSP 180 James	10	CV 570 / WV 800	19
PSP 240 / PSP 380	11	WV 900 / WV 902	20
RSV 130 / RSV 200	12	WV 1800 / WV 1802P	21
LATITUDE 130	14	PPR 320H / NVQ 900H	22
Steamer/Sweepe	r/Pressu	re Washers	24
JS 1600C	24	K I I 22TST	25
C 800	25	K 1050 TS	25
Scrubbers			26
TTV 678	28	TT 1120	37
TGB 2120 / TGB 2128	30	TGB 817	38
TGB 2228	32	HGB 817 Henry Scrubber	39
TGB 1620 / TGB 1620T	34	TGB 516	40
TGB 1120	36	TT 516	41
			40
Nu-Assist			42
Nu-Assist Gel Batteries			42 44
			42 44 45
Gel Batteries	5 45		44
Gel Batteries			44 45
Gel Batteries Floor Machines NA 17 / NA 20 / NA 20 DS NA 1520 / 1520 DC	5 45 45		44 45
Gel Batteries Floor Machines NA 17 / NA 20 / NA 20 DS NA 1520 / 1520 DC	5 45 45	NA 2020	<b>44</b> <b>45</b> 45
Gel Batteries	45 45 et Com	NA 2020 bination NACECARE Turbo Mop	44 45 45
Gel Batteries Floor Machines NA 17 / NA 20 / NA 20 DS NA 1520 / 1520 DC Hard Floor/Carp DP 420	45 45 et Com	NA 2020 bination NACECARE Turbo Mop	44 45 45 46 50
Gel Batteries	45 45 et Com 48	NA 2020 <b>bination</b> NACECARE Turbo Mop	44 45 45 46 52
Gel Batteries	45 45 9 <b>et Com</b> 48	NA 2020 <b>bination</b> NACECARE Turbo Mop TP 8X	44 45 46 52 52 58
Gel Batteries Floor Machines NA 17 / NA 20 / NA 20 DS NA 1520 / 1520 DC Hard Floor/Carp DP 420 Carpet Care GVE 370 (George) AV 4X / TP 4X	45 45 <b>et Com</b> 48	NA 2020 <b>bination</b> NACECARE Turbo Mop TP 8X TP 18SX	44 45 46 .50 52 52 58 .58
Gel Batteries Floor Machines NA 17 / NA 20 / NA 20 DS NA 1520 / 1520 DC Hard Floor/Carp DP 420 Carpet Care GVE 370 (George) AV 4X / TP 4X AV 18AX	45 45 <b>9et Com</b> 48	NA 2020 <b>bination</b> NACECARE Turbo Mop TP 8X TP 18SX Smart Kit	44 45 .45 46 .50 52 52 .58 .58 .58 .59

# NACECARE VACUUMS

# Advancing Vacuum Technology

NaceCare has significantly improved the industries'

# leading Canister and Backpack vacuums:

- By recovering 20% more soil
- By doubling motor life your machines will now last twice as long
- By reducing noise levels
- By saving 40% per year in energy costs



# Recovering 20% More Soil Means

- · Cleaner buildings and higher cleaning standards
- Improved carpet appearance
- Better Indoor Air Quality (IAQ)
- Longer carpet life (asset preservation)



# Reducing Energy Consumption by 40% Means

- A more sustainable approach to cleaning
- Reduced energy costs without sacrificing cleanliness or carpet appearance
- CRI approved and LEED-EB compliant





# **Reducing Noise Levels Means**

- Better for the building occupants and less disruptive
- More areas can be daytime cleaned
- Canister vacuums are now 47 dB(A), battery vacuums are 45 db(A)
- Electric backpack vacuums are now 52 dB(A)





Behind every great vacuum.... is a great motor!



# Increasing Motor Life to 2000+ Hours Means

- Longer machine life and less down time
- Lower cost of operation
- Our motor life is almost 4 X longer than an upright (upright motors are typically 500-800 hours)
- Our motor life is 2 X longer than most canisters and backpacks (canister & backpack motors are typically 700-1000 hours )
- Our motor life is in excess of 2000 hours
- Our motor warranty is 5 years\*



5

# NACECARE DRY VACUUMS

# PERFORMANCE YOU CAN TRUST

- ✓ Tough, professional-grade construction
- ✓ Powerful, long-life motors
- ✓ Huge range of accessories for every task
- ✓ Designed, engineered and made in the U.K
- Tried and trusted from Europe's No.1 cleaning equipment manufacturer



# PPR 240 HENRY

# **Dry Canister Vacuums**

Quite simply the world's most recognized canister vacuum and the industry leader for good reason!

#### PPR 240 Henry and PPR 380 / 390 **Key Features**

- High performance 680 watt vacuum motor with 2,000+ hours of life - over double the industry standard
- Soil recovery is an industry leading 84% -prolonging your carpet's life
- Industry leading 5 year commercial motor warranty •
- Noise levels of 47 dB(A) won't disrupt building occupants and are excellent for daytime cleaning
- 99.97% efficiency improves indoor air quality and reduces dust
- Consumes 43% less energy than competitors' 1200 watt units - the most sustainable vacuums on the market
- Equipped with a thermal overload for long-term motor protection and operator safety
- Rewind system conveniently stores the 33' power cord, preventing cord damage from improper wrapping
- Units feature a "quick change" cord system simply unplug one and plug in another
- Stainless steel telescopic wand is standard and "Henry" features onboard tool storage
- The 380/390 have more capacity and are made from durable Structural Foam
- Meets or exceeds LEED-EBOM and CIMS-GB and are **CRI** approved



PPR 240 HENRY





Wand docking and onboard tool storage

Quick change cord

# MODEL Motor

PPR	240 H	lenry
-----	-------	-------

Motor	680 W, 1 stage, 2,000+ hours
Water Lift	100"
Airflow	120 cfm
Capacity	2.5 gal.
Filtration*	0.3 micron @ 99.97% efficiency
Soil Recovery	84%
Weight	15 lb
Power Cord	33'
Noise Level	47 dB(A)
Tank Construction	Polypropylene
Working Capacity	6,000 sq. ft. / hr.

#### PPR 380 / 390

680 W, 1 stage, 2,000+ hours
100"
120 cfm
4.5 gal. / 4 gal.
0.3 micron @ 99.97% efficiency
84%
18 lb / 19lb
33'
47 dB(A)
Structural Foam
6,000 sq. ft. / hr.

\* Meets HEPA spec for non-hazardous recovery and exceeds LEED-EB spec



**PPR 380** 



PPR 380 / 390



Cord rewind is standard



2,000+ hour 680 watt vacuum motor



*Microtex Combination filter provides* 0.3 micron @ 99.97% efficiency

The telescopic handle allows for easy transport while the onboard storage for tools and cleaning supplies creates a compact mobile work station



NaceCare upright and canister vacuums meet the stringent certification requirements for the Carpet and Rug Institute (CRI).











QUIET Technology

SOIL Removal

HEPA Filtration ECC

ECO EnergySaver

9

# PSP 180 JAMES

# **PSP 180 James** Professional Cleaning AND Great Value

Compact and very lightweight making it ideal for spaces with low pile carpets and hard floors.

# **Key Features**

- High performance 680 watt vacuum motor with 2,000+ hours of life over double the industry standard
- · Soil recovery is an industry leading 84% -prolonging your carpet's life
- Industry leading 5 year commercial motor warranty
- Noise levels of 47 dB(A) won't disrupt building occupants and are excellent for daytime cleaning
- 98.6% efficiency improves indoor air quality and reduces dust
- Consumes 43% less energy than competitors' 1200 watt units the most sustainable vacuums on the market
- At only 13 pounds, it is easy to transport
- Rubber coated wheels allow James to easily follow you around without the chance of scuffing or scratching floors
- Equipped with a combination Carpet/Floor tool that easily transitions between surfaces
- Units feature a "quick change" cord system simply unplug one and plug in another
- Durable polyethylene tank
- 12" cleaning path
- Tritex filter and disposable HEPA cloth bags for better air flow and filtration



F3F 100



Power cord storage no tangled mess

Convenient onboard storage

#### MODEL

#### PSP 180 James

Motor	680 W, 1 stage, 2,000+ hours	Weight	13 lb
Water Lift	100″	Power Cord	33'
Airflow	120 cfm	Noise Level	47 dB(A)
Capacity	2 gal.	Tank Construction	Poly/Structural Foam
Filtration*	0.3 micron @ 98.6% efficiency	Working Capacity	6,000 sq. ft. / hr.
Soil Recovery	84%		







# PSP 240 / 380

# **Dry Canister Vacuums**

Double the motor life, great filtration and "quick change" cords make the PSP series an outstanding value for commercial users.

# **Key Features**

- High performance 680 watt vacuum motor with 2,000+ hours of life **over double the industry standard**
- Soil recovery is an industry leading 84% -prolonging your carpet's life
- Industry leading 5 year commercial motor warranty
- Noise levels of 47 dB(A) won't disrupt building occupants and are excellent for daytime cleaning
- 99.97% efficiency improves indoor air quality and reduces dust

Consumes 43% less energy than competitors' 1200 watt
 units - the most sustainable vacuums on the market

- Equipped with a thermal overload for long-term motor protection and operator safety
- The "Plug Cable" system allows anyone to change the power cord quickly and easily, reducing downtime
- Units meet or exceed LEED-EBOM and CIMS-GB and are CRI approved

#### MODEL

#### PSP 240 / 380

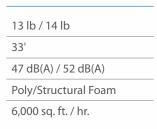
Motor
Water Lift
Airflow
Capacity
Filtration*
Soil Recovery

680 W, 1 stage, 2,000+ hours
100″
120 cfm

2.5 gal. / 4.5 gal. 0.3 micron @ 98.6% efficiency

84%

Weight
Power Cord
Noise Level
Tank Construction
Working Capacity





NaceCare upright and canister vacuums meet the stringent certification requirements for the Carpet and Rug Institute (CRI).





QUIET Technology

TIME Save

SOIL Removal ECO

ECO EnergySaver

# RSV 130 / 200

# Backpack Vacuums Corded

With over 2,000 hours of motor life (double the industry standard) and a patented tank that never loses suction; these units are built to last.

## RSV 130 and RSV 200 Key Features

- At only 10.8 pounds, the RSV 130 is among the lightest full-size backpacks on the market
- Larger capacity RSV 200 weighs in at only 12 pounds
- Adjustable back support and waist and shoulder straps are designed to minimize operator fatigue
- Patented tank design ensures suction is never lost regardless of how full the bag is
- High performance 680 watt vacuum motor with 2,000 + hours of life over double the industry standard
- Industry leading 5 year commercial motor warranty
- Consume 43% less energy than competitors' 1200 watt units the most sustainable vacuums on the market
- Soil recovery is an industry leading 84%, prolonging your carpet's life and improving IAQ
- Noise levels of 52 dB(A) won't disrupt building occupants and are excellent for daytime cleaning
- Power switch is conveniently located on a short cord that stores on the belt
- Specially designed floor tools support "back and forth" or "side to side" cleaning
- 99.97% efficiency improves indoor air quality and reduces dust
- Hose swivel fittings ensure tangle-free operation
- Both units come with thermal protection for operator safety
- Units meet or exceed LEED-EBOM and CIMS-GB and are CRI approved

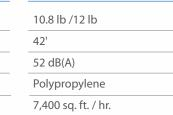






**RSV 200** 

MODEL	RSV 130 / 200	
Motor / Life	680 W, 1 stage, 2,000+ hours	Weight
Water Lift	100"	Power Cord
Airflow	120 cfm	Noise Level
Capacity	1.5 gal. / 2.5 gal.	Tank Construction
Filtration*	0.3 micron @ 99.97% efficiency	Working Capacity
Soil Recovery	84%	



\* Meets HEPA spec for non-hazardous recovery and exceeds LEED-EB spec



NaceCare upright and canister vacuums meet the stringent certification requirements for the Carpet and Rug Institute (CRI).

QUIET Technology



SOIL Removal



**ENHANCED** Harness 2019





Easy access power switch with belt storage pocket



Adjustable, comfortable shoulder straps



Adjustable wide velcro belt



Patented ribs prevent suction loss

# LATITUDE<sup>™</sup> I 30

# Battery Powered LATITUDE™ Backpack Vacuums (Cordless) Now with 2 Speed Motor

Cordless operation improves productivity over 50% making it excellent for daytime cleaning and perfect for congested or occupied public areas.

#### Key Features

- At only 15lb, it is compact, comfortable and the lightest unit on the market
- 75 minute run time with consistent power throughout the entire discharge
- Noise level of only 45 dB(A) is excellent for daytime cleaning or cleaning occupied areas
- · Adjustable back support and waist and shoulder straps are designed to minimize operator fatigue
- · Cordless operation eliminates accidents, such as tripping, commonly associated with power cords
- 1.5 gallon tank provides plenty of capacity
- Superior soil recovery prolongs your carpets' life
- Motor life in excess of 2,800 hours and backed by an industry leading 5 year commercial warranty
- 36 V lithium ion battery charges in only 2.5 hours and is interchangeable with all NaceCare commercial battery vacuums
- · Patented tank designed to ensure suction is never lost regardless of how full the bag is
- Power switch and battery status gauge are conveniently located on a short cord • that stores on the belt
- 99.97% efficiency improves indoor air quality and reduces dust
- Specially designed foor tools support "back and forth" or "side to side" cleaning
- Stainless steel telescopic wand is standard



**RBV 130** 



Lithium ion batteries

#### **RBV 130**

Motor / Life
Run Time
Charge Time
Water Lift
Airflow
Filtration <sup>*</sup>

250 W, 1 stage, 2,800+ hours 75 min. low / 55 min. high 2.5 hours 55" 50 cfm 99.97% efficiency @ 0.3 micron

Capacity	1.5 gal.
Weight	15 lb
Noise Level	45 dB(A)
Working Capacity	15,000 sq. ft. / hr.

MODEL









QUIET Technology

TIME Save

SOIL Removal **HEPA** Filtration

\* Meets HEPA spec for non-hazardous recovery and exceeds LEED-EB spec

BATTERY Technology

#### ENHANCED Harness 2019

7 position height adjustment for optimum comfort support and working position

Mesh backing keeps the user cool & comfortable

Thicker shoulder straps bring added comfort & support for increased productivity

Elasticated waist strap and wide cummerbund for perfect fit and greater support

NACECARE

Battery indicator and power switch

# LATITUDE<sup>™</sup>240 / 290

# Battery Powered LATITUDE™ **Canister Vacuums** Now with 2 Speed Motor

Cordless operation improves productivity over 50%, making both units excellent for daytime cleaning and perfect for congested or occupied public areas.

#### NBV 240 and NBV 290 **Key Features**

- Noise levels of only 45 dB(A), make the NBV 240 and 290 excellent for daytime cleaning and occupied areas
- · Eliminates accidents, such as tripping, commonly associated with power cords
- Superior soil recovery prolongs carpet life
- Motor lasts in excess of 2,800 hours and is backed by an industry leading 5 year commercial warranty
- 75 minute run time with consistent power throughout the entire discharge
- The 36 volt lithium ion battery charges in only 2.5 hours and is interchangeable with all NaceCare commercial battery vacuums
- Power switch and battery status gauge are conveniently located on the front of the machine for easy reach and visibility
- 99.97% efficiency improves indoor air guality and reduces dust
- · Weighing only 15 pounds, the NBV 240 is compact and lightweight, with on-board tool storage
- The NBV 290 has a structural foam tank for durability and built-in cart for easy transport of other cleaning supplies or a second battery
- Specially designed floor tool supports "back and forth" or "side to side" cleaning
- Stainless steel telescopic wand is standard



**NBV 240** 

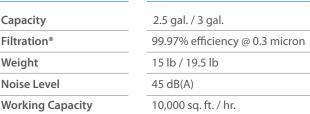


**NBV 290** 

#### MODEL

#### NBV 240/ 290

Motor	250 W, 1 stage, 2,800+ hours	Capaci
Run Time	<b>7</b> 5 min. low / 55 min. high	Filtrati
Charge Time	2.5 hours	Weigh
Water Lift	55"	Noise
Airflow	50 cfm	Worki



\* Meets HEPA spec for non-hazardous recovery and exceeds LEED-EB spec











OUIET Technology

16

TIME Sa

BATTERY Technology



# WV 370

# Wet/Dry Vacuums

Compact and easy to handle, all three units are constructed from Polyethylene (WV 370 & 800) or Structural Foam (CV 570) making them durable with nothing to rust.

#### WV 370 / CV 570 / WV 800 **Key Features**

- WV 370 and WV 800 have separate wet and dry filters, while the Combivac 570 (CV 570) features dual filtration that can be used wet and dry concurrently without changing filters
- Easy dumping as the WV 370 and CV 570 are equipped with convenient carrying handles, while the larger WV 800 has a drain hose
- All three units offer 0.5 micron filtration on dry soil
- Units incorporate our ball float wet shutoff assembly - the ball rotates continually, staying clean and free from debris while preventing water from reaching the motor
- All three are equipped with a 1200 watt bypass motor, providing excellent wet or dry recovery
- Complete with two-year motor warranties
- All three are compact, maneuverable and easy to use - an excellent choice where a full-size wet vacuum isn't required



#### WV 370

Motor / Life	1,200 W, 1.6 Hp, 1,100 hours
Airflow	95 cfm
Water Lift	100"
Capacity	4 gal.
Standard Filtration	0.5 micron

Weight	19 lb
Power Cord	42'
Noise Level	61 dB(A)
Tank Construction	Polyethylene

MODEL



SOIL Remova



#### MODEL

#### CV 570/WV 800

Motor / Life	
Airflow	
Water Lift	
Capacity	
Standard Filtration	

1,200 W, 1.6 Hp, 1,100 hours
95 cfm
100"
6 gal. / 11 gal.
0.5 micron

Weight	34 lb / 30 lb
Power Cord	42'
Noise Level	64 dB(A)
Tank Construction	Structural Foam / Polyethylene







QUIET Technology

SOIL Removal

# WV 900 / 902

# Wet / Dry Vacuums WV 900 | WVD 902 Key Features

- Structural foam construction is rustproof, durable and backed by a 10 year warranty
- The WV 900 features one 1200 watt vacuum motor, while the WVD 902 has two 800 watt motors for when more power is needed
- Both units feature a dump hose along with a unique tip and pour system for emptying the tank when a floor drain isn't available
- The wet shutoff assembly features a continuously rotating ball, staying clean and free from debris while protecting the motor
- Prolong motor life by adding a 13" floor pad to the top of the wet float creating a barrier that prevents foam or stripper from reaching the motor
- For wide-area cleaning and improved productivity (up to 10,000 sq. ft/hr), a 29" front-mounted squeegee can be fitted



WV 900 / WVD 902





A vapor barrier can be added to eliminate moisture completely



The unique tip and pour system allows the tank to be emptied even in the absence of a floor drain

WV 900 / WVD 902

Shown with optional 29" front mount squeegee

#### MODEL

Motor / Life
Water Lift
Airflow
Capacity

#### WV 900 / WVD 902

1,200 W, 1.6 Hp / 2-800W, 1 Hp, 1,100 hours		
100" / 90"		
95 cfm / 160 cfm		
12 gal.		

Power Cord	42'
Weight	44 lb / 49 lb
Noise Level	64 dB(A) /67 dB(A)
Tank Construction	Structural Foam

TIME Saver







QUIET Technology

SOIL Remova



#### **1800 SERIES**



# WV 1800 / 1802P

# WV 1800 Wet Vacuums (DH models) and Continuous Pumper Vacuums (P models)

- The DH models have a large diameter dump hose for fast draining, while the P models incorporate a sump pump enabling continuous pumping of fluid without interrupting the vacuuming process
- The WV 1800 series features one 1200 watt vacuum motor while the WVD series feature two 800 watt motors for when more power is needed
- · Manufactured from structural foam backed by 10-year warranties
- The wet shutoff assembly features a ball that rotates continually, staying clean and free from debris while protecting the motor
- Prolong motor life by adding a 13" floor pad to the top of the wet floatcreating a barrier that prevents foam or stripper from reaching the motor

# WV 1800P / WVD 1802P **Continuous Pumper Key Features**

- Continuously recovers and pumps liquid at a rate of 60 gallons per minute on a flat surface
- Able to pump liquid at a rate of 7 gallons per minute up 22 feet . in the air
- Ideal for floods, water pipe ruptures, drain back-ups, and industrial spills
- Submersible pump is made of durable, stainless steel for heat and chemical resistance
- · Stainless steel shaft and triple seal system with thermal protection to prevent overheating

MODEL	WV 1800DH	WVD 1802DH	VVV 1800P	WVD 1802P
Motor	1,200 W, 1.6 Hp	2-800 W, 1 Hp	1,200 W, 1.6 Hp	2-800 W, 1 Hp
Motor Life	1,100 hours	1,100 hours	1,100 hours	1,100 hours
Water Lift	100"	90"	100"	90"
Airflow	95 cfm	160 cfm	95 cfm	160 cfm
Capacity - Wet	20 gal.	20 gal.	20 gal.	20 gal.
Power Cord	42'	42'	42'	42'
Weight	81 lb	86 lb	85 lb	90 lb
Tank Construction	Structural Foam	Structural Foam	Structural Foam	Structural Foam
Head	Structural Foam	Structural Foam	Structural Foam	Structural Foam
Pump Power			500W	500W
Output			60 gpm	60 gpm
Туре			Centrifugal	Centrifugal

# PPR 320H / NVQ 900H

# HEPA Vacuums Critical Filtration

The NaceCare Series of Critical Filtration (HEPA) vacuums are European certified guaranteeing minimum filtration levels of 99.97% @ 0.3 microns.

The PPR 320H offers a quick-change cord that doesn't require tools while the cord rewind system protects it. An outstanding choice for health-care facilities; including hospitals, long-term care facilities and nursing homes. It has all the filtration capabilities of the NVQ 900 H in a quiet, compact unit and at a fraction of the cost.

#### PPR 320H and NVQ 900H Key Features

- Serialized HEPA filter provides a minimum 99.97% filtration @ 0.3 microns
- Every machine is sodium flame tested after assembly to ensure it meets or exceeds the European #3928 hazardous vacuum standard
- PPR 320H has a high performance 680 watt vacuum motor with 2,000+ hours of life **over double the industry standard**
- Industry leading 5 year commercial motor warranty
- The structural foam NVQ 900H is extremely impact-resistant featuring a 10-year tank warranty
- Under the EPA's Lead Safe Certified Contractor program, HEPA vacuums are a requirement for many industries today including contractors performing renovation, repair and painting projects in homes, child care facilities, and schools built before 1978
- Our HEPA vacuums meet or exceed the EPA's requirements for such work along with other hazardous substance removal such as asbestos
- Noise levels of 47 and 64 dB(A) won't disrupt building occupants and are excellent for daytime cleaning
- For operator safety both units are fitted with thermal protection
- Both meet or exceed LEED-EBOM and CIMS-GB and are CRI approved



PPR 320H





#### MODEL

#### PPR 320H / NVQ 900H

Water Lift Airflow Capacity Filtration

680 W, 1 stage, 2,000+ hours 1,200 W, 1,6 Hp, 2 stage, 1,100 hours
100"
120 / 114 cfm
2.5 gal. / 12 gal.
0.3 micron @ 99.97% efficiency

Weight	16 lb / 44 lb	
Power Cord	33' / 42'	
Noise Level	47 dB(A) / 64 dB(A)	
Tank Construction	Polyethylene	

**Hazardous Dust Certified** 



NaceCare upright and canister vacuums meet the stringent certification requirements for the Carpet and Rug Institute (CRI).









nology

SOIL Removal

ECO EnergySave

# FILTRATION / PERFORMANCE

0

		NBV240 / 290	RBV130	PSP200	PSP380	NVH380	PPR240	PPR380	PPR390	RSV130	RSV200	PPR 320H	NVQ900H
LEED-EB compliant	98.6% efficient at 0.5 microns with a noise level of less than 70 dB(A)	•	•	•	•	•	•	•	•	•	•	•	•
HEPA for non-hazardous	Safe for non-hazardous material pick-up. Improves IAQ by filtering 99.97% of particulates at 0.3 microns	•	•				•	•	•	•	•		
Certified HEPA filtration for hazardous use	<ul> <li>Every unit is tested and certified</li> <li>Sealed filter chamber</li> <li>Meets European standard 3928 for hazardous material recovery</li> </ul>											•	•
Uses recyclable or re-usable packaging	All packaging can be recycled or re-used	•	•	•	•	•	•	•	•	•	•	•	•
Reduced power consumption	Uses 40% less power			•	•	•	•	•	•	•	•	•	
CRI Approved	This program tests for proper soil removal, filtration and carpet texture retention			•	•	•	•	•	•	•	•	•	•
Motor Life	2,000+ hours	•	•	•	•	•	•	•	•	•	•	•	
Soil Recovery	84%			•	•	•	•	•	•	•	•	•	

# WARRANTY\*

We give you piece of mind by offering industry leading warranty coverage on all of our products. If a breakdown occurs due to manufacturer's defect, simply take the product to your authorized dealer for repair and we take care of the rest.

CANI	STER	BACK	PACK	BATTE	RY	WET /	' DRY
Tank:	10 Years						
Motor:	5 Years	Motor:	5 Years	Motor:	5 Years	Motor:	2 Years
Parts:	2 Years						
Labor:	2 Years						

\* Please see the NaceCare Solutions full warranty document for complete details and exclusions

# JS 1600C

# **Commercial Power Steamer**

The power of steam attacks grease, grime, hard water deposits and mold. It leaves surfaces clean and sanitized without the use of chemicals. Operator safety is assured by the 12V waterproof switches and controls, a pressure switch, a high-limit thermal shutoff and an LED display informing the operator when the water level is low. The Energy saving safety system also automatically shuts off the machine if it's idle for 60 minutes.

#### **Key Features**

- The tank can be filled while the unit is running, allowing for continuous use
- Excellent on grouted floors, showers, kitchens and any area where detail cleaning is a challenge
- Very effective in all food preparation and processing areas, including stainless steel range hoods in kitchens
- Ideal for hotel rooms spot draperies, bedspreads and carpets, and even kill bed bugs and their eggs on mattresses
- Clean floors with the optional "steam mop" and 33' hose
- The continuous flow system provides the necessary steam to remove dirt and built-up soil while leaving your floors and surfaces virtually dry





ver

SOIL Removal KILLS Bed Bug

Jet Steam 1600C

Shown with optional cart

Optional steam mop

#### MODEL

#### JET STEAM 1600C

Boiler Size	0.3 gal.
Boiler Capacity	1 gal.
Water Reservoir	1 gal.
Heating Power	1,500 W
Steam Pressure	115 psi

Steam Temperature	338° F
Power Cord	8'
Weight	12 lb
Total Power	1,500 W, 120 V



#### C 800

# C 800 Push Sweeper

Dual counter-rotating brushes for maximum pick-up and performance. Sweeping areas remain virtually dust-free; even problematic edges and corners.

#### **Features**

- Comfortable, height-adjustable handle
- Twin side brooms allow for effective curb pick-up in both directions
- The side brooms can be set in storage position if not required leaving only the main brooms active
- Twin counter-rotating main brushes provide excellent soil recovery indoors or out
- · Combined hard/soft stellar-shaped bristles
- Large wheels fitted with natural rubber tires for optimum transmission of force
- · Easily removable waste bin
- Fold down handle provides easy & compact storage

# SWEEPER / WASHERS



KII22 TST

K1050 TS

# K1122 TST / K1050 TS

- Pressure washers designed for commercial (K1050 TS) or industrial use (K1122 TST)
- Boths models have pumps manufactured from forged brass with hardened stainless steel pistons
- The Total Stop/Start feature stops the pump from running when the units are not in use (spraying) and automatically starts the pump with a pull of the trigger
- The Vario Nozzle adjusts the spray from a fan to a pencil jet for a wide variety of cleaning needs
- The Dirt Killer Nozzle rotates a pencil jet spray on an axis creating a radius with tremendous cleaning ability
- Quick Release stainless steel fittings ensure secure connections between the gun and the lance and unit has onboard storage for both
- A 50' hose and increased gallons per minute, make the K 1122 TST perfect for industrial applications

23'

70 lb / 45 lb 50' / 25'

MODEL	C 800	MODEL	K1122TST / K1050 TS
Working width (with 2 side brushes)	32"	Pump	Brass, Triplex Piston
Capacity	8 gal.	Pressure	1,400 psi / 1,800 psi
Weight	41 lb	Motor	1.5 Hp, 12 Amps
		Volume	2.1 gpm /1.8 gpm
		Max. Temperature	140° F

**Power Cord** 

**Pressure Hose** 

Weight

Includes

25

Gun w/ Lance, Vario Nozzle, Dirt Killer Nozzle

# FLOOR CARE

# PERFORMANCE YOU CAN TRUST

# Numate

- ✓ Increase productivity with the Nu-Assist Training App
- ✓ Performance you can trust from reliable, intuitive floorcare solutions
- Engineered by our dedicated team of expert, floorcare technicians
- Extensive range of brushes and accessories for professional results, every time
- Simple to maintain and service for years of professional, trouble-free cleaning



# TTV 678

# Vario Automatic Scrubbers TTV 678 Ride-on Scrubber

With three adjustable scrubbing widths (26", 30" and 34") and onboard storage for two squeegees (30" and 40"), simply pull a pin and the brush deck automatically adjusts in or out to the right width for the job.

#### **Key Features**

- · Fits through almost any door to handle jobs large or small
- Three sizes in one machine
- Fully adjustable flow rate from 0.25 gpm to 1 gpm
- 4 hours of run time powered by 6 maintenance-free gel batteries
- Easy change patented pop-on/pop-off brushes and pad drivers
- LED control panel provides continuous chemical, water flow, brush pressure and battery status
- Adjustable brush pressure and speed
- · Prolonged battery life with low-voltage shutoff
- Proper chemical use with onboard dispensing system, allowing for 32:1, 64:1, 96:1 and 128:1 dilutions
- Tear-away squeegee with quick-release blades for easy cleaning
- · Optional off aisle kit that can be stored on the machine

# **Gel Batteries:**


- · Safest, most dependable batteries on the market
- · Longest-life batteries on the market
- Emit 1/40 of the hydrogen gas of wet lead acid batteries
- · Spill-proof and can be charged anywhere




TTV 678

MODEL	TTV 678		
Cleaning Path	26", 30", 34"	Maximum Gradient	11°
Pad or Brush Size	3" x 12"	Working Speed	0.3–4.3 mph
Solution/Recovery Tank	32 gal.	Vacuum Motor Power	24 V, 400 W
Chemical Capacity	1 gal.	Noise Level dB(A)	69 dB(A)
Chemical Mixture Rates	32:1, 64:1, 96:1, 128:1	Working Capacity (sq. ft./hr.)	40,200 - 52,500
Water Flow Rate	0.25, 0.5, 0.8, 1.0 gpm	Run Time	4 hours
Brush Pressure	160 lb max	Batteries (Gel)	6 x 12V, 100 Ahr.
Brush Speed	125–200 rpm	Weight (Including Batteries)	1,100 lb
Brush Motor	3 x 24 V, 400 W	Dimensions (LxWxH)	66" x 26" x 56"
Traction Motor	600 W	_	

# One Size Fits All





#### PRODUCTIVITY CHART / IN SQ. FT./HR.

TTV 678	26"	30"	34"
Working Capacity (sq. ft./hr.)	40,200	46,000	52,500

# TGB 2120 & TGB 2128

# Compact and effective

The TGB 2120 and 2128 provide the maneuverability of a walk-behind with the productivity of a ride-on.

#### Features

- 21 gallon tanks mean fewer refills & higher productivity compared to similar models
- 2.5 hours of run-time with the TGB 2120 & 3.5 hours for the TGB 2128 on a single charge
- Cleans up to 30,000 / 43,300 sq. ft./hr.
- Compact design allows it to be stored in the same closet as a walk-behind
- Quiet at only 65 dB(A)
- 20" and 28" cleaning paths with 52 and 70 lb of pad pressure
- Stainless steel chassis
- Rear wheel drive system for ramp climbing ability up to 11 percent
- Will accept optional off aisle kit
- Both units feature automatic pad loading system

# Gel Batteries:

- Safest, most dependable batteries on the market
- Longest-life batteries on the market
- Emit 1/40 of the hydrogen gas of wet lead acid batteries
- Spill-proof and can be charged anywhere

# d TGB 2120

57" x 22" x 47" / 57" x 30" x 47"

#### MODEL TGB 2120 / TGB 2128 20" / 28" Working Speed 0.3-3.7 mph **Cleaning Path** Pad or Brush Size 20" / 2 x 14" Vacuum Motor Power 24 V, 400 W Solution/Recovery Tank 21 gal. Noise Level 65 dB(A) Working Capacity (sq.ft./hr.) 30,000 / 43,300 **Brush Pressure** 52 lb / 70 lb max **Brush Motor Run Time** 2.5 hours / 3.5 hours 1 x 24 V, 600W **Brush Speed** 2 x 12 V 100 Ahr, 2 x 12 V 120 Ahr. 150 rpm Batteries (Gel) 441 lb / 484 lb **Traction Motor** 400 W

11% (6 Degrees)

Weight (With Batteries) Dimensions (LxWxH)

30

**Maximum Gradient** 



TGB 2128



Gel batteries are standard



Stainless steel chassis



Intuitive control panel



The TGB 2128 has dual brushes





# TGB 2228

# TGB 2228 Traction Drive Scrubbers

The TGB 2228 provides a 28" cleaning path for increased productivity.

## **Key Features**

- 22 gallon tank provide the capacity for large jobs & the adjustable brush pressure provides the muscle for the toughest jobs
- Traction drive motor reaches speeds up to 4.3 mph for increased productivity
- Over 3.5 hours of run time powered by maintenance- free gel batteries
- Prolonged battery life with low-voltage shutoff
- Fully adjustable flow rate ensures the correct amount of water is used
- The control panel continuously provides the operator with the hours used meter and battery status
- Tear-away squeegees with quick-release Serilor blades for easy cleaning
- Will accept optional off aisle kit



TGB 2228

## **Gel Batteries:**

- Safest, most dependable batteries on the market
- Longest-life batteries on the market
- Emit 1/40 of the hydrogen gas of wet lead acid batteries
- · Spill-proof and can be charged anywhere

MODEL	TGB 2228		
Cleaning Path	28″	Working Speed	0.3–4.3 mph
Pad or Brush Size	2 x 14"	Vacuum Motor Power	24 V, 600 W
Solution/Recovery Tank	22.5 gal	Noise Level dB(A)	68 dB(A)
Brush Pressure	110 lb max	Working Capacity (sq. ft./hr.)	31,000
Brush Speed	150 rpm	Run Time	3.5 hours
Brush Motor	1 x 24 V, 600 W	Batteries (Gel)	4 x 100 Ahr.
Traction Motor	600 W	Weight (including batteries)	580 lb
Maximum Gradient	11°	Dimensions (LxWxH)	56" x 24" x 45"



The TGB 2228 has dual 14" brushes



# TGB 1620 & TGB 1620T

# Twintec Battery Scrubbers TGB 1620 Pad Assist and 1620T Traction Drive Scrubbers

The TGB 1620 and 1620T (traction drive) are large-capacity 20" scrubbers built for the most demanding user.

#### **Key Features**

- 16 gallon solution and recovery tank
- 250 watt traction drive motor moves the 1620T at speeds up to 4.3 mph
- Fully adjustable flow rate
- Over 3.5 hours of run time powered by 2 maintenancefree gel batteries
- · Prolonged battery life with low-voltage shutoff
- · Hour meter and battery level indicator
- Tear-away squeegee with quick-release blades for easy cleaning
- Convenient, anywhere charging with the onboard charger

#### Gel Batteries:

MODEL

- · Safest, most dependable batteries on the market
- Longest-life batteries on the market
- Emit 1/40 of the hydrogen gas of wet lead acid batteries
- · Spill-proof and can be charged anywhere



TGB 1620/1620T

20"	Working Speed (T)	0.3–4.3 mph
20"	Vacuum Motor Power	24 V, 400 W
16 gal.	Noise Level dB(A)	65 dB(A)
.25–1 gpm	Working Capacity (sq. ft./hr.)	22,000
90 lb max	Run Time	3–3.5 hours
150 rpm	Batteries (Gel)	2 x 100 Ahr.
24 V, 400 W	Weight (Including Batteries)	393 lb / 424 lb
24 V, 250 W	Dimensions (LxWxH)	57" x 22" x 43"
11°		
	20" 16 gal. .25–1 gpm 90 lb max 150 rpm 24 V, 400 W 24 V, 250 W	20"Vacuum Motor Power16 gal.Noise Level dB(A).25-1 gpmWorking Capacity (sq. ft./hr.)90 lb maxRun Time150 rpmBatteries (Gel)24 V, 400 WWeight (Including Batteries)24 V, 250 WDimensions (LxWxH)



Quick-fill hose allows you to fill the unit from a tap instead of using buckets



TGB 1620T control panel provides an hour meter, emergency stop and monitors the battery status



Easy to view solution level

TGB 1620T

Squeegee blades can be changed without tools simply by pulling out the pins

# TGB 1120

#### **Twintec Battery Scrubbers** TGB 1120 Pad Assist Walk Behind Scrubber

With 11 gallon solution and recovery tanks, the TGB 1120 is compact, easy to transport and so easy to use anyone can operate it. It has a cleaning capacity up to 22,000 sq.ft./hr.

# **Key Features**

- 11 gallon solution and recovery tank
- 3-3.5 hours run time, with an onboard charger and is powered by 2 maintenance-free gel batteries
- Features a patented flip-up head making pad or brush changes a breeze
- Fully adjustable flow rate
- Adjustable handle provides proper ergonomics for any operator
- Prolonged battery life with low-voltage shutoff
- · Hour meter and battery level indicator
- Tear-away squeegee with quick-release blades for easy cleaning



# **Gel Batteries:**

- Safest, most dependable batteries on the market
- Longest-life batteries on the market
- Emit 1/40 of the hydrogen gas of wet lead acid batteries
- Spill-proof and can be charged anywhere



Maintenance-free, gel batteries are standard



#### Onboard battery charger

#### MODEL

#### TGB 1120

20"	Noise Level dB(A)
20"	Working Capacity (sq. ft.
11 gal.	Run Time
75 lb	Batteries
150 rpm	Weight (With Batteries)
24 V, 300 W	Dimensions (LxWxH)
24 V, 400 W	
	20" 11 gal. 75 lb 150 rpm 24 V, 300 W

	67 dB(A)
ft./hr.)	22,000
	3–3.5 hours
	2 x 12 V, 100 Ahr. (Gel)
)	282 lb
	37"x22″x43"



Control panel provides an hour meter and monitors the battery status



TT 1120

1,200 W

Vacuum Motor Power

# TT 1120

# **Twintec Electric** Pad Assist Walk Behind Scrubbers

Compact, easy to use and breaks into component pieces for easy transport between locations. Truly an economical and cost-effective replacement for the bucket and mop!

# **Key Features**

- Sufficient pad pressure for both scrubbing and stripping
- Excellent water recovery provided by the semi-parabolic squeegee that pivots on turns & is removable for cleaning
- Patented flip-up head makes changing brushes or pads a breeze
- Easy manual transport up and down stairs or between jobs as the unit can be disassembled into sections
- Fully adjustable handle ensures operator comfort and ergonomics
- Brush deck is durable and carries a 10 year warranty
- 65' power cord for increased productivity & ease of use



Patented flip-up head for easy pad changes

MODEL	TT 1120		
Cleaning Path	20"	Noise Level dB(A)	67 dB(A)
Pad or Brush Size	20"	Power Cord	65'
Solution/Recovery Tank	11 gal.	Working Capacity (sq. ft./hr.)	22,000
Brush Pressure	105 lb	Weight	238 lb
Brush Speed	180 rpm	Dimensions (LxWxH)	37" x 22" x 43"
Brush Motor	1,000 W		

37

# TGB 817

## **Twintec Battery Scrubbers** TGB 817 Pad Assist Walk Behind Scrubber

With 8 gallon solution and recovery tanks, the TGB 817 is extremely compact, simple to use and easy to transport.

## **Key Features**

- Fully adjustable handle provides proper ergonomics for any operator
- Semi-parabolic tear-away squeegee pivots from side to side providing excellent water recovery on turns
- The onboard charger allows it to be charged anywhere
- 2 x 70 Ahr. gel batteries provide 2-2.5 hours of run time
- Low-voltage shutoff prolongs battery life
- Patented flip-up head makes pad or brush changing a breeze
- Structural foam brush deck and frame carry a 10 year warranty
- · Hour meter and battery level indicator
- Quick-release Serilor squeegee blades for easy cleaning

## **Gel Batteries:**

- Safest, most dependable batteries on the market
- · Longest-life batteries on the market
- Emit 1/40 of the hydrogen gas of wet lead acid batteries
- · Spill-proof and can be charged anywhere



#### TGB 817

#### MODEL

#### TGB 817

17"
17"
8 gal.
64 lb
150 rpm
24V, 400 W
24V, 400 W

Noise Level dB(A)	67 dB(A)
Working Capacity (sq. ft./hr.)	18,700
Run Time	2–2.5 hours
Batteries (Gel)	2 x 12 vV 70 Ahr.
Weight (With Batteries)	198 lb
Dimensions (LxWxH)	35" x 19" x 43"

# HGB 817 Henry Scrubber

## **Twintec Battery Scrubbers** HGB 817 Pad Assist Walk Behind Scrubber

## **Key Features**

- Compact & easy to transport
- Safe, dependable, gel batteries
- Fully adjustable handle for operator comfort
- Run time of 2-2.5 hr.
- 8 gallon tank
- 17" scrub width
- Easy to use controls
- Flip-up head makes pad or brush changing a breeze
- Perfect for schools, hospitals and daytime cleaning



# Serious Cleaning ... with a smile

MODEL	HGB 817		
Cleaning Path	17"	Noise Level dB(A)	67 dB(A)
Pad or Brush Size	17"	Working Capacity (sq. ft./hr.)	18,700
Solution/Recovery Tank	8 gal.	Run Time	2–2.5 hours
Brush Pressure	64 lb	Batteries (Gel)	2 x 12 V 70 Ahr.
Brush Speed	150 rpm	Weight (With Batteries)	198 lb
Brush Motor	24V, 400 W	Dimensions (LxWxH)	35"x19″x43"
Vacuum Motor Power	24V, 400 W		

# TGB 516 / TT516

# **Twintec Battery Compact Scrubbers** TGB 516 Pad Assist Scrubber

With 45–60 minutes of run time, an interchangeable battery pack and 5 gallon solution capacity; the TGB 516 is the professional choice in compact auto-scrubbers. Perfect for all those tight areas that other auto-scrubbers can't clean. A complete rethinking & replacement for the old mop and bucket system.

## **Key Features**

- Powered by an environmentally preferred gel battery that charges in < 5 hours
- Excellent water recovery with pivoting squeegee & 300 watt/0.4 hp vacuum motor
- · Easy draining from the recovery tank- no need for lifting
- Fits into the trunk of a car
- The total machine weight to lift is only 85 lb
- Control panel with hour meter and battery status in one convenient place

# NACECARS

**TGB 516** 

## **Gel Batteries:**

- Safest, most dependable batteries on the market
- · Longest-life batteries on the market
- Emit 1/40 of the hydrogen gas of wet lead acid batteries
- · Spill-proof and can be charged anywhere



Environmentally preferred gel battery (30 lb) easily removed for transport

Easy to use control panel makes for simple operation of the machine

Forward tilting handle for easy storage



MODEL	199 210 / 11 210	
Cleaning Path	16"	
Pad or Brush Size	14" / 16"	
Solution/Recovery Tank	5 gal.	
Brush Pressure	55 lb	
Brush Speed	200 rpm / 150 rpm	
Brush Motor	400 W	
Vacuum Motor Power	300 W / 400 W	

### TGB 516 / TT 516

l" / 16"	
gal.	
5 lb	
00 rpm / 150 rpm	
00 W	
00 W / 400 W	

Noise Level dB(A)	67 dB(A)
Working Capacity (sq. ft./hr.)	17,600
Run Time	45–60 min. / NA
Batteries (Gel)	1 x 24 V, 18 Ahr.
Power Cord	65 ft.
Weight (*With Batteries)	*115 lb/ 85 lb
Dimensions (LxWxH)	18" x 18" x 33.5"





# Twintec Electric Pad Assist Walk Behind Scrubbers

The TT 516 is the professional choice in compact auto-scrubbers. Perfect for all those tight areas that other auto-scrubbers can't clean. A complete rethinking & replacement for the old mop and bucket system.

## **Key Features**

- Easy draining from the recovery tank- no need for lifting
- The brush motor provides 55 lb of pressure at 150 rpm for excellent cleaning performance
- Excellent water recovery with pivoting squeegee & powerful vacuum motor
- Fully adjustable handle ensures operator comfort
- Simple control panel for easy operation
- 65' power cord for increased productivity & ease of use



Pad / brush changes are made easy with the tip back design

# Numatio **-Assist INCREASE CLEANING PRODUCTIVITY**

**Download the App** 

211





Providing training is not always straightforward and can be time-consuming, complex and costly.

The Nu-Assist App offers the benefit of online training, through a simple, versatile, and user-friendly solution, resulting in increased cleaning performance and productivity.

> TGB 6055T machine Item number: 904533

OPERATING THE MACHINE

TROUBLESHOOTING

SERVICE

ACCESSORIES

RAINING

MAINTAINING THE MACHINE

() C 👩

Nu-Assist delivers multilingual training, troubleshooting and maintenance content, from one convenient App.

# Visit: www.nacecare.com/nu-assist





Troubleshooting and Maintenance Videos

R

#### Quick Start Videos

## How it works

- 1. Scan the QR code on the machine
- 2. Open in App or Mobile Browser
- 3. View Quick Start Videos
- 4. Carry out Maintenance Checklist

aan. C

or breaking

batte ou lalimen

91

V bet

Débrancher

121393

5. Complete Operator Training

Auto Product Finder loads relevant training content

# **GEL BATTERIES**

# **Gel Batteries**

NaceCare uses 100% gelled electrolyte batteries in all our scrubbers; they're totally maintenance-free with no terminal corrosion ever. There is no risk of acid spilling due to improper maintenance or handling and no emergency spill kit is needed. With the selfdiagnostic onboard charging system, they can be charged anywhere and are completely explosion-proof, making them the safest battery available anywhere.

#### **Key Features**

- · Both economically and environmentally safer to use
- Completely spillproof with no emergency spill kit or safety goggles required
- Acid will not leak if they are damaged since the internal liquid is a thixotropic paste (solid gel) when charging
- Considered nonhazardous materials to transport and are completely explosion-proof
- Guaranteed longer life than wet batteries and easier to dispose of

• Can be charged without special ventilation because they give off 1/40 the hydrogen of wet batteries when charging

• Maintenance-free with no terminal corrosion ever

# GEL BATTERIES VS. AGM AND FLOODED BATTERIES

# GEL

# **Advantages**

- Air transportable
- 1/40 of the off gassing of a wet battery when charging
- Low self-discharge
- · No corrosion on terminals
- Can be charged anywhere
- Longer life than AGM and flooded lead acid batteries
- Spillproof

# Disadvantages

Higher price

# AGM

# Advantages

- Maintenance free
- Lower initial cost
- Low self-discharge
- No corrosion on terminals
- Spillproof

## Disadvantages

- Short life cycle with a deep discharge
- Less run time than gel
- Not made for use with automatic floor scrubbers

# FLOODED Advantages

- Low initial cost
- Replacements easily available
- Reasonable life with max discharge

# Disadvantages

- Spillable
- Hazardous
- Maintenance intensive
- Must be charged in a ventilated area
- Fewer shipping options
- High self-discharge rate
- Cannot be installed near sensitive electronic equipment
- Requires staff training for hazardous material

# LIFE CYCLEVS. DEPTH OF DISCHARGE (DOD)

Depth of Discharge

AGM



250 Cycles

FLOODED

300 Cycles (When properly maintained)

The chart above shows the typical life cycle of both gel and AGM batteries at 80% depth of discharge. Although gel batteries have a higher initial cost, the life span is 2.25 times greater than an AGM battery.

**GEL** 

700+ Cycles

# FLOOR MACHINES



NA 17/20

# NA 17 and 20 Key Features

All steel construction and dual planetary steel gears make these units tough enough for the heaviest of jobs. (shown with optional shampoo tank)



#### NA 20 DS

# NA 20 DS Key Features

A real workhouse made with all steel construction, a 1.5 hp DC rectified motor and dual planetary gears. Running options of 175 rpm or 300 rpm provide greater versatility in use.



NA 1520/1520 DC

# NA 1520/1520 DC/ NA 2020 Key Features

All steel construction and 1.5 hp DC rectified motor ensure these units can handle the toughest of jobs while multi-grooved drive belts provide efficient power transfer. Our dust control (DC) model has a unique filter system that is easily cleaned and changed.

#### NA 17/20 **NA 20 DS** NA 1520/1520 DC / NA 2020 1.5 hp, AC 1.5 hp, DC Rectified 1.5 hp, DC Rectified 91 lb / 96 lb 108 lb 112 lb 50 ft. 50 ft. 50 ft. 115 V, 60 hz 115 V, 60 hz 115 V, 60 hz 17" / 20" 20" 20" (19" for 1520 DC) 175 rpm 175 / 300 rpm 1500 / 1500 / 2000 rpm 4 gal. (optional) 4 gal. (optional) NA

# MULTI-SURFACE/CARPET CARE

# **INNOVATIVE TECHNOLOGY**

- $\sqrt{}$  Clean virtually any floor surface
- $\sqrt{}$  Designed, engineered and made in Italy
- ✓ Perfomance you can trust from reliable, intuitive floorcare solutions
- ✓ Simple to maintain and service for years of professional, trouble-free cleaning



# DP 420

# **Duplex Multi-Surface Floor Cleaner**

From wall to wall and into the tightest corners, the Duplex can be used in restoration or as an integral part of your daily maintenance program. Clean virtually any floor surface as carpet, grouted ceramic, textured surfaces, rubberized floors and even escalators are no obstacle for the Duplex.

# **Key Features**

- Simply fill the solution tanks and squeeze the trigger to feed cleaning solution onto twin counter- rotating brushes
- Conveyors recover the dirty water, depositing it in the central recovery tank or you can choose to double scrub the area and pick up the water later
- Offset brushes and drive unit work right to the edge of the machine and into difficult areas
- Remarkable performance resulting from unique 800,000 bristle brushes counter-rotating at 780 rpm, actively lifting dirt, water and grime from the floor surface, replacing mops, buckets, scrubbers and wet vacuums
- Counter-rotating brushes lift the pile as required by carpet manufacturers
- Excellent for hotels and high-occupancy buildings as the carpet dries in less than 30 minutes



# Brush options include:

- Grey is the standard all-purpose brush
- Two grades of black brushes for regular or aggressive scrubbing
- Yellow for sensitive carpet areas

Model	DP 420
Cleaning Path	14"
Solution Tank	1.6 gal.
Recovery Capacity	1 gal.
Brush Speed	780 rpm
Brush Pressure	57 lb
Brush Motor	1,000 W / 1.3 hp
Power Cord	35 ft.
Weight	57 lb
Working Capacity	2,000 sq. ft./hr.



Clean right to the edge of walls



# NACECARE TURBO MOP<sup>TM</sup>

# NACECARE TELESO MOD

# The first compact "Clean Anywhere" scrubber

Using a mop & bucket is the most labor intensive and ineffective way to clean floors but tight spaces have made it a necessary evil. Now, the Turbo Mop brings the power and performance of a battery scrubber to a compact and versatile machine that truly cleans any floor surface in virtually any area. From wall to wall, under chairs and stalls and into the tightest corners: entrance mats, grouted ceramic, highly polished surfaces and even rubberized floors are no obstacles for the Turbo Mop.

Powerful, lightweight, maneuverable and easily transportable, the NaceCare Turbo Mop<sup>™</sup> is the ideal compact scrubber for picking up dirt and debris in Kitchens, Foodcourts, Washrooms and anywhere you would traditionally use a mop and bucket.



Turbo Mop





BATTERY Technology

MULTI Surface





TIME Save

Model	Turbo Mop	
Cleaning Path	12.5"	
Capacity	1 gal. Solution / 1.5 gal. Recovery	
Run Time	1hr.	
Brush Speed	500 rpm	
Brush Motor	36 V, 200 W	
Vacuum Motor	36 V, 100 W	
Charge time	3.5 hrs.	
Weight	33 lb	
Working Capacity	1,500 sq. ft./hr.	




The innovative Turbo Mop provides performance cleaning in small spaces and low-profile areas.

The 2 cylindrical counter-rotating brushes scrub the surface right up to the edge of the machine, picking up dirt and debris from the tightest places.

# **Key Features**

- Cordless battery operated for safe, everywhere cleaning
- 1 gallon solution and 1.5 gallon recovery tank
- Versatile & low profile easy to maneuver, wall to wall cleaning
- Lightweight gets into the tightest corners & spaces
- Effective vacuum picks up debris easily, perfect for kitchens & food courts
- Multi-floor cleaning grouted ceramic, mats, high polished surfaces, rubberized floors and even carpets
- Bidirectional back & forth motion, easily gets under bathroom stalls & school desks
- Cleans up to 1500 sq. ft/h in 1 hour run time



The brushes are designed for optimal performance on different floor types

Scrub Twice the performance of traditional machines

Dry

Excellent drying performance on all surfaces

# OVERVIEW

# **Carpet Maintenance Overview**

The starting point of any successful maintenance program is selecting quality products and systems that meet the performance and appearance requirements of your facility. A properly maintained carpet enhances a facility's appearance, improves indoor air quality and contributes to occupant satisfaction. Proper maintenance also protects the capital investment by extending the carpet's life. The carpet mills and the Carpet & Rug Institute recommend three levels of cleaning activity with frequencies based on carpet type and traffic conditions. NaceCare is dedicated to providing the most cost-effective solutions for maintaining your carpet and the image of your facility.

# Daily Maintenance Vacuum and Spot Removal

Daily vacuuming is the single most effective and economical way to extend carpet life. It removes 90% of all dry and abrasive soil. Daily visual inspection also ensures spots are removed before they become stains.



NACECARE <u>SOLUTIONS</u> CARPET CARE CLEANING SYSTEM

RESTORATIVE

## Restorative Maintenance Hot Water Extraction (HWE)

Deep cleaning removes embedded dry soil, oily substances and any residue build-up that can damage fibers and reduce carpet life. Carpet appearance is restored by injecting water into the fibers, agitating them to loosen soil and extracting the soiled solution into a recovery tank. Pre-spray and extraction solution used should contain sustainable formulas with a pH factor under 9.

## Interim Maintenance Encapsulation and Traffic Spotting

An effective program always includes pre-established cleaning frequencies with the goal of maintaining the highest possible level of appearance at the lowest overall cost between wetextraction cleanings.

Low-moisture encapsulation is carpet mill recommended as it combines pilelifting and interim cleaning into a single step thus saving time and labor. A brush assisted walk behind or twin cylindrical brush machine performs both applications with carpets drying in 30–60 minutes.

# DAILY MAINTENANCE

# Spotting Extractors

The GVE 370 (George), with its powerful 1.3 hp vacuum motor and two-year warranty, is ideal for spotting, upholstery cleaning and vehicle detailing. With 100" of water lift, 95 cfm of airflow and a 30 psi pump, George provides excellent water recovery and won't over-wet fabrics. The 1.6 gallon recovery tank comes with a handy carrying handle for dumping.

The AV 4X is lightweight and easy to transport with an ergonomic adjustable handle height and a twist grip solution control that provides 60 psi of solution.

The 1.3 hp vacuum motor, with 100" of water lift and 106 cfm of airflow, provides excellent water recovery and the squeegee attachment on the vacuum shoe allows for hard floor cleaning.

The TP 4X has 120" of water lift, making it excellent for carpet spotting and upholstery cleaning. It has a 60 psi pump and comes with an 8' solution/vacuum hose and hand tool. An optional extraction wand and cart are also available.



Model	GVE 370	AV 4X	TP 4X
Vacuum Motor	1,200 W, 1.6 hp 2 stage	1,000 W, 1.3 hp 2 stage	1,500 W, 2 hp 2 stage
Airflow	95 cfm	106 cfm	106 cfm
Water Lift	100"	100"	120"
Pump: Pressure	30 psi	60 psi	60 psi
Pump: Power	30 W	70 W	70 W
Capacity: Solution	1.6 gal.	4.0 gal.	4.0 gal.
Capacity: Recovery	1.6 gal.	4.0 gal.	4.0 gal.
Cleaning Width	4"	11"	4"
Weight	19 lb	29 lb	27 lb
Power Cord	42'	33'	33'

# INTERIM RESTORATIVE

### Walk Behind Extractors AV 18AX

With large 18 gallon tanks and a 3/4 hp drive motor, the Avenger AV 18AX can tackle the biggest commercial jobs. Other key features include rotationally molded polyethylene tanks and an easy-access removable spray bar with twist-off jets. The powerful 1.8 hp, three-stage vacuum motor provides 135" water lift and 95 cfm of airflow while the 130 psi pump allows for a variable flow rate up to 1.2 gpm.

With the optional patented onboard "Smart Kit", the pump can be used as an automatic pre-spray system with the chemical injected downstream (of the pump) so only water flows through it, preventing any buildup. With the Smart Kit, no mixing of chemicals is required and the dilution is always correct. It also allows the unit to be used in "low-flow mode" for interim cleaning and faster drying times. The efficient forward motion allows upwards of 4,000 sq. ft. per hour to be cleanedthree times the rate of pullback self-contained units. The spring loaded vacuum shoe ensures consistent pressure and excellent soil recovery at all times.



AV 18AX



#### MODEL

#### AV I8AX

50'

Vacuum Motor
Airflow
Water Lift
Brush Motor
Brush Speed
Drive Motor
Cleaning Width
Pump Type
Weight
Power Cord

1400 W, 1.8 hp, 3 stage 95 cfm 135" 100 W / .13 Hp 600 rpm 0.75 hp 20" diaphragm w/bypass 143 lb

#### Capacity: Solution Capacity: Recovery Pump: Power

Pump: Pressure Pump: Flow Working Capacity

# 18 gal.

18 gal. 100 W 130 psi 0–1.2 gpm 4,000 sq. ft. / hr.



#### INTERIM RESTORATIVE

## Walk Behind Extractors AV 18SX

The large 18 gallon tanks and the efficiency of a forwardmoving machine enable it to tackle even the biggest commercial jobs. The upper and lower tanks detach for easier transport and the easy-access removable spray bar has twist-off jets. The powerful 1.8 hp, three-stage vacuum motor provides 135" of water lift and 95 cfm of airflow while the 130 psi pump provides 1.2 gpm of flow. The spring-loaded vacuum shoe is adjustable, ensuring consistent pressure and pickup on different carpet thicknesses and uneven floors. For hard floors, the carpet shoe is easily substituted with an optional squeegee.

With the optional patented onboard "Smart Kit", the pump can be used as an automatic pre-spray system with the chemical injected downstream (of the pump) so only water flows through it, preventing any buildup. With the Smart Kit, no mixing of chemicals is required and the dilution is always correct. It also allows the unit to be used in "low-flow mode" for interim cleaning and faster drying times.

Cleaning rates upwards of 4,000 sq. ft. per hour- nearly three times that of standard pull-back extractors and with less operator fatigue, make the AV 18SX an outstanding choice.

#### **OPTIONAL HARD FLOOR SOUEEGEE FOR MODEL AV 18SX**





#### MODEL

Vacuum Motor
Airflow
Water Lift
Brush Motor
Brush Speed
Cleaning Width
Weight
Pump Type

#### **AV 18SX**

1400 W, 1.8 hp, 3 stage
95 cfm
135"
100 W / .13Hp
600 rpm
20"
140 lb
diaphragm w/bypass

Pump: Power	100 W
Pump: Pressure	130 psi
Pump: Flow	0-1.2 gpm
Capacity: Solution	18 gal.
Capacity: Recovery	18 gal.
Power Cord	50'
Working Capacity	4,000 sq. ft. / hr.

# INTERIM RESTORATIVE

## Quiet Walk Behind Extractors AV 12QX

Running under 60 dB(A), the AV 12QX is an excellent choice for any 24 hour facility, especially in the hospitality and health-care verticals. The AV 12QX is constructed of polyethylene and features a 130 psi pump providing a flow rate up to 1.2 gpm. The powerful 1.8 hp, three stage vacuum motor provides 135"water lift and 95 cfm of airflow. Consistent pressure and pickup on different carpet thicknesses and uneven floors is ensured with the spring-loaded and adjustable vacuum shoe. For hard floors, the carpet shoe is easily substituted with an optional squeegee.

With the optional patented onboard "Smart Kit", the pump can be used as an automatic pre-spray system with the chemical injected downstream (of the pump) so only water flows through it, preventing any buildup. With the "Smart Kit", no mixing of chemicals is required and the dilution is always correct. It also allows the unit to be used in "low-flow mode" for interim cleaning and faster drying times.

A cleaning rate upwards of 4,000 sq. ft. per hour, nearly three times that of standard pull-back extractors and with less operator fatigue, makes the AV12 QX an outstanding choice. Optional features include the "Smart Kit" and hard floor squeegee.

#### OPTIONAL HARD FLOOR SQUEEGEE FOR MODEL AV 12QX

To enable cleaning of your hard floor surfaces, simply remove the carpet shoe, fit the squeegee attachment and lower the brush housing to the lowest position.





#### MODEL

#### AV 12QX

Vacuum Motor	1,400 W, 1.8 hp, 3 stage
Airflow	95 cfm
Water Lift	135"
Brush Motor	100 W / .13 hp
Brush Speed	600 rpm
Cleaning Width	20"
Pump Type	diaphragm w/bypass
Weight	121 lb
Power Cord	50'
Sound Level	60 dB(A)

Pump: Power	
Pump: Pressure	_
Pump: Flow	_
Capacity: Solution	_
Capacity: Recovery	
Working Capacity	-

100 W
130 psi
0–1.2 gpm
12 gal.
12 gal.
4,000 sq. ft. / hr.



## Pull-Back Extractor AVB 9X

With a sound level of only 60 dB(A), the AVB 9X can be used in even the most sensitive areas. It is constructed of rotationally molded polyethylene and features a 130 psi pump providing a flow rate of 1.2 gpm. The powerful 1.8 hp, three-stage vacuum motor provides 135" water lift and 95 cfm of airflow.

The AVB 9X is well balanced and easy to use and the 16 inch brush ensures it can handle the toughest of jobs. The high water lift motor provides excellent water recovery and in most cases carpets dry in less than one hour. The float shut-off ensures water never reaches the vacuum motor and the five jet spray bar provides a consistent spray pattern without streaking.

Brush pressure is fully adjustable for different types of carpet and the powerful brush motor ensures excellent agitation. The water flow rate is variable which allows for low-moisture or full restoration cleaning. The AVB 9X is truly the market leader in pull-back extractors.

#### MODEL

#### AVB 9X

Vacuum Motor
Airflow
Water Lift
Brush Motor
Brush Speed:
Cleaning Width
Pump Type
Weight
Power Cord
Sound Level

1,400 W, 1.8 hp, 3 stage
95 cfm
135"
90 W, .12 hp
600 rpm
16"
diaphragm w/bypass
95 lb
50'
60 dB(A)

100 W
130 psi
0-1.2 gpm
9 gal.
9 gal.
2,000 sq. ft. / hr.

# RESTORATIVE

# Tempest<sup>®</sup> Box Extractors Our Tempest box extractors are lightweight and easy to

Our Tempest box extractors are lightweight and easy to transport. Constructed of rugged polyethylene, the upper and lower tanks detach into two separate units for easier transport.



At only 49 lb, the TP 8X is light and easy to transport without sacrificing the power of a full-size extractor. With a 130 psi pump and 20' vacuum and solution hoses, the TP 8X is ready to tackle the largest of jobs.



The TP 18SX is a premium extractor featuring a 130 psi pump with 1.2 gpm of water flow. The 18 gallon polyethylene tanks are designed to clean large areas and it comes complete with a 20' solution/vacuum hose and three-jet wand.

MODEL	TP 8X	TP 18SX
Vacuum Motor	1,500 W, 2 hp, 2 stage	1,400 W, 1.8 hp, 3 stage
Airflow	106 cfm	95 cfm
Water Lift	120"	135"
Pump: Type	diaphragm w/bypass	diaphragm w/bypass
Pump: Pressure	130 psi	130 psi
Pump: Flow	1.2 gpm	1.2 gpm
Pump: Power	100 W	100 W
Capacity: Solution	8 gal.	18 gal.
Capacity: Recovery	8 gal.	18 gal.
Weight	49 lb	92 lb
Power Cord	33'	33'
Working Capacity	800 sq. ft. / hr.	800 sq. ft. / hr.



Just For Carpets

Just For Spots

Just For Grease

# Just For Grease

Just For Grease is a safe, easy-to-use, product for removing grease and oil-based stains from carpet. It is effective on paint, oil and grease without the dangers associated with harsh solvents and volatile organic compounds (VOCs). It is conveniently packaged in a 32 oz., ready-to-use bottle. Simply apply to spot and blot with a white terry cloth towel or remove with a spotting machine or extractor.

# Pre-Spray Smart Kit

The Smart Kit is a recommended option for the TP 8, TP 18SX, AV 12QX, AV 18SX/AX models. Heavily soiled areas, such as traffic lanes and pivot areas in front of elevators and entrances, require additional chemical dwell time to emulsify and loosen compacted soil. The Smart Kit uses the extractor pump to dispense an onboard chemical through a 33' pre-spray hose and heavyduty spray wand. The Smart Kit applies the traffic lane cleaner consistently and uses 50% less labor than conventional hand pump-up or electric sprayers.

# Chemicals Just For Carpet

Just For Carpets, is a multi-use carpet chemical formulated to meet cleaning requirements of the new generation of synthetic carpet construction and delicate wool fibers. This neutral pH chemistry is especially designed for extraction, encapsulation, bonneting and traffic lane cleaning and it is safe to use on wool carpets. It has outstanding soil-removal qualities and won't leave a sticky residue that can cause rapid re- soiling. Just For Carpets meets sustainability requirements by using low VOCs, no dyes, no perfume, and safe surfactants.

- Twin Cylindrical Brush Encapsulation: Dilute 8 oz. per gallon
- Traffic Lane Cleaner: Dilute 8 oz. per gallon
- Extraction: Dilute 2 oz. per gallon

# **Just For Spots**

Just for Spots is a water-based general spotter formulated to remove 90% of most spots in carpets. This ready-to-use, 32 oz. bottle is safe to use for general spot cleaning without harming carpet fibers or causing re-soiling. Simply apply to spot and blot with a white terry cloth towel or remove with a spotting machine or extractor.



Just for Carpets and Just for Spots formulations are certified by the Carpet and Rug Institute (CRI) and meet sustainability requirements for the EPA Designed for the Environment (DfE) stewardship program.

Recognized for Safer Chemistry www.epa.gov/dfe



NACECARE SOLUTIONS Clarity in Cleaning

1205 Britannia Road East, Mississauga, Ontario, L4W 1C7



