# Advance Advenger®

Rider Scrubbers and Sweeper-Scrubbers





Leave the competition standing behind!





Compact size, open field of vision with Clear-View<sup>™</sup> sight lines and simple One-Touch<sup>™</sup> controls make the Advance Advenger<sup>®</sup> easy to maneuver in congested areas.

# The high-production choice for —

- Hospitals / Healthcare Facilities
- Schools and Universities
- Government Buildings
- Supermarkets
- Shopping Malls
- Factories
- Automotive
- Warehouses
- Distribution Centers
- Large Retail Stores
- Airports



# Advance Advenger®

Rider Scrubbers and Sweeper-Scrubbers


### Modularity to Perfectly Fit Your Application.

• **CUSTOM FIT:** The Advance Advenger® features a unique modular scrub deck system that lets you get a custom fit for your facility. The Advance Advenger® design has interchangeable scrub deck options ranging from 28 inches to 38 inches, with disc or cylindrical styles on all sizes. Add to the deck options two high capacity battery options and a wide variety of scrub brush and squeegee options. The result is a highly flexible machine that gives you a custom fit and can change as your needs change without costly machine replacement.

• **COMFORTABLE TO USE:** The One-Touch<sup>™</sup> control panel, ergonomically designed operator compartment with tilt wheel and unsurpassed visibility make the unit not just easy to use but comfortable to use. The open front, Clear-View<sup>™</sup> design allows operators to see clearly what they are cleaning and where they are going. A mechanical brake stops the machine quickly when necessary. This keeps productivity and safety at a maximum.

• **PRODUCTIVITY:** Rider machines are more productive than walk behind machines because they travel at a faster speed, have greater solution capacity and can utilize larger scrub decks without sacrificing maneuverability. In addition to completing the scrubbing task in less time, riders leave operators fresh and ready to take on other cleaning tasks.

• **INDUSTRIAL DESIGN:** The Advance Advenger<sup>®</sup> is built to thrive in tough industrial environments. The tanks are made of thick, rotomolded polyethylene that stand-up to abuse without denting and cracking. The Advance Advenger<sup>®</sup> has 1.5 hp drive motor that provides excellent ramp climbing abilities.





EasyFlow<sup>™</sup> drain hose has soft, squeezable section to permit manual regulation of flow.



No tools are needed to lift off recovery tank for extra access to batteries and squeegee assembly.

Large recovery tank opening provides easy, unobstructed cleaning

Rugged polyethylene solution and recovery tanks are crack, dent and chemical resistant

Solution tank has EasyFlow<sup>™</sup> drain hose, and solution feed hose has an in-line filter

> UltraFlow™ squeegee automatic raise in reverse. Squeegee features "quick release" blade replacement

QuickChange™ no tools interchangeable deck system

Comfortable full size operator

compartment has excellent field of

vision with **Clear-View**<sup>™</sup> sight lines

One-Touch<sup>™</sup> control panel for all scrub

functions. Includes all

Steering column is adjustable for

for easy boarding

indicators/gauges

Adjusting side skirts prevent splash, and guide solution to the squeegee to leave floors dry

One-Touch<sup>™</sup> electronic function controls are

and safe.

conveniently located to keep operation simple

Rugged construction with durable components

assures years of reliable performance.

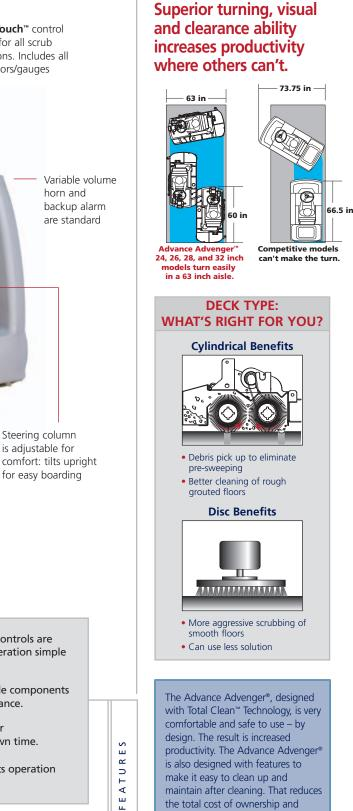
components assures minimal down time.

Low sound level, 70 dB A, permits operation

Easy access to batteries and other

anywhere, anytime.

Recovery tank is fitted with a float system that shuts off vacuum air flow when tank is full to prevent overflow. Anti-foam chamber and easy access vacuum filter protects the vac motor and assures optimum air flow.



the total cost of ownership and drives down the cost of cleaning.



ы О ALI

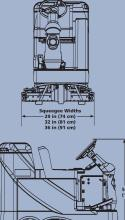
>



#### Defining Cleaning Innovation...

- Our products are designed using innovative technology that increases productivity and drives down the cost to clean.
- You can get expert service and maintenance for your products by factory-trained personnel around the world, as well as fast parts delivery.
- Maintain peak performance with genuine APA parts.





in 35 cm)

### Advance Advenger<sup>®</sup> is Driving Innovation

- Flexibility to custom fit your application
- Best in class productivity
- Easy to use Easy to maintain
- The most machine for your cleaning dollar

## **Optional Accessories**

- Oil-resistant neoprene, linatex, gum rubber curved squeegee and scrub deck blades
- Full range of brushes and pad holders for light to aggressive scrubbing
- Headlight kit
- Safety strobe light kit
- Seat arm rests, seat belts

- Cool Tool<sup>™</sup> Scrub & Vac<sup>™</sup> kit
- Dual Vac kit
- Onboard Charger
- Battery water level indicator
- Dual Arm Rest kit
- Seat Belt kit
- Rear Scrubber Compound Tires

### **Technical Specifications**

Model	Advenger <sup>®</sup> 2400	Advenger <sup>®</sup> 2600	Advenger® 2810	Advenger® 3210	
Cleaning Widths:	24 in (61 cm)	26 in (66 cm)	28 in (71 cm)	32 in (81 cm)	
Coverage Rate:	22,990 ft²/hr	25,080 ft²/hr	27,170 ft²/hr	31.350 ft²/hr	
Solution Tank:	30 gal (113 L) capacity	30 gal (103 L) capacity	30 gal (103 L) capacity	30 gal (103 L) capacity	
Recovery Tank:	30 gal (103 L) capacity	30 gal (103 L) capacity	30 gal (103 L) capacity	30 gal (103 L) capacity	
Brush Speed:	Disc models – 250 rpm Cylind	Disc models – 250 rpm Cylindrical models – 900 rpm			
Brush Pressure:	Variable to 250 lb (113 kg)	Variable to 250 lb (113 kg)			
Brush Drive: Disc models –	1 hp, 800 W	1.25 hp, 950 W	1.5 hp, 1100 W	1.5 hp, 1100 W	
Cylindrical models –	Two 0.75 hp, 560 W motors on opposing ends, poly-V belt brush drive				
Scrub Deck:	<u>Disc models</u> – manual-adjusting side skirts contain solution <u>Cylindrical models</u> – includes hopper for collecting small litter; auto-adjusting side skirts contain solution				
Vacuum Motor:	0.75 hp, 560 W, three-stage				
Squeegee:	28.6 in (72.6 cm)	32.6 in (82.8 cm)	32.6 in (82.8 cm)	36.6 in (93 cm)	
Drive System:	0.80 hp, 600 W motor with gear transmission, band brake and dynamic braking. Programmable speeds up to 4.5 mph transport.				
Power Source:	Six 6 V / 238 Ah (@ 20 hour rate) batteries				
Sound Level:	70 dB A @ operator position				
Min. Turn-around Ais	le Width: 63 in (160 cm) right (	or left			
Dimensions: Length – Height – Width – Weight: Net – Net –	60 in (152 cm) 53 in (135 cm) 29 in (74 cm) (Squeegee) 605 lb (274 kg) without batter 1,145 lb (519 kg) with batteri		60 in (152 cm) 53 in (135 cm) 32 in (81 cm) (Squeegee)	60 in (152 cm) 53 i (135 cm) 36 in (91 cm) (Squeegee)	
Shipping –	1,413 lb (641 kg) with batteri				

Specifications are subject to change without notice.

( E



14600 21st Avenue North Plymouth, MN, 55447-3408 www.nilfisk-advance.com Phone: 800-214-7700 Fax: 800-989-6566 
 396 Watline Avenue

 Mississauga, Ontario, Canada, L4Z 1X2

 www.nilfisk-advance.com

 Phone:
 800-668-8400 or 905-712-3260

 Fax:
 800-263-5111 or 905-712-3255

©2004, Nilfisk-Advance, Inc., 7/04, Form L1385A, Printed in U.S.A.